## My Passion – Landscape Photography aka

# Secrets of Landscape Photography

(Revealed Confidentially to the)

## Plano Photography Club

Dennis Fritsche October 19, 2023

# **Key Points**

- Great landscapes are generally accessible you don't have to hike into the deepest mountains ۲
- Our national parks and monuments and state parks offer almost endless opportunities. ۲
- Get there at the right time of day and right time of year. ullet
- Be patient at sunset it's not over until it's over. ullet
- The sun doesn't have to be up moonlight, twilight lacksquare
- Do your research. ullet
- Prepare for the weather. lacksquare
- Have the right gear and know how to use it. ۲
- Use a variety of focal lengths.  $\bullet$
- Two best investments are a first-class tripod and head and at least one great lens. ۲
- Your image capture should support your final vision it is not the final image. ullet
- Revisit your work as your post capture skills get better and your sensibilities change. •
- Infrared for bad time of day ۲
- Turn Around  $\bullet$
- There is no "Landscape formula" •
- Study landscape photography *Elements Magazine* is great. ۲

## Secret #1

Go to Pretty Places

l'm not a hiker.

Wonderful scenes are easily accessible.

The vast majority of my favorites are within 200 yards of the car.

National and State parks offer an endless array of locales and subjects. Plan your trip.

### yards of the car. cales and subjects.



Bryce Canyon, Utah



### Monument Valley, Utah/Arizona



### Trona Pinnacles, California



Big Bend National Park, Texas




### Chisos Mountains, Big Bend National Park, Texas



### Monument Valley Utah/Arizona

### Secret #1

# Go to Pretty Places and Turn Around!




### Monument Valley Utah/Arizona



### Monument Valley Utah/Arizona

## Secret #2


It's not all about the light But it sure helps!



### Santa Elena Canyon, Big Bend National Park, Texas



### Monument Valley, Utah/Arizona



### Galveston Island, Texas



### Dead Horse Point, Canyon Lands, Utah

## Secret #2

It's not all about the light, But it sure helps! Be Early – Golden Light doesn't Last Long



### 8:37:39 Near Cuba New Mexico



### 8:38:36 Near Cuba New Mexico



### 8:39:10 Near Cuba New Mexico



### 8:41:58 Near Cuba New Mexico

## Secret #2

It's not all about the light, But it sure helps! Be Early – Golden Light doesn't Last Long Don't Give Up on the Sunset



### Mojave Natural Preserve, California



Caddo Lake, Texas



### Mono Lake, California



Mono Lake, California

## Secret #2

It's not all about the light, But it sure helps! Be Early – Golden Light doesn't Last Long Don't Give Up on the Sunset The Sun went down? So What?



"Weston's Lake", Yosemite National Park, California



### Near Mono Lake, California



Sedona, Arizona



### White Sands National Monument, New Mexico







## Secret #3 Essential Gear

- Just about any modern camera
  - Substantial Tripod and Head
  - At least one really good lens

nera ead


# My Gear

- Cameras: Nikon Z7, Z72, and Z8
- Tripods: Gitzo Mountaineer, Really Right Stuff 24L
- Heads: Arca Swiss D4, RRS BH55
- Monopod: Really Right Stuff and RRS Head
- Lens: uhhh... Not really enough space here.
- Essential: Nikon Z 24-120, 100 400, 13 30, 20 f/1.8

# Lens Choices for Landscape Photography

- I have never subscribed to the "landscapes mean wide angle" philosophy.
- The choice of lenses is driven by your subject, how close you are, and how you want to compose that subject for maximum impact.

Camera		Lens	
All (3 Cameras)	989	All (7 Lenses)	834
NIKON D500	26	0.0 mm f/0.0	70
NIKON D750	155	14.0-24.0 mm f/2.8	39
NIKON D850	808	24.0 mm f/1.4	21
		35.0 mm f/1.4	46
		50.0 mm f/1.4	104
		70.0-200.0 mm f/2.8	520
		300.0 mm f/4.0	34



24mm Mesa Verde National Monument, Colorado



## 14mm Chaco Canyon, New Mexico




# 16 mm Mystery Valley, Utah/Arizona



# 50mm Monument Valley, Utah/Arizona



### 50mm Sunset Crater, Arizona



# 70mm Monument Valley, Utah/Arizona



### 110mm Sand Island near Bluff, Utah




## 200mm Monument Valley, Utah/Arizona



200mm Mesa Verde, Colorado



## 200mm Monument Valley, Utah/Arizona




300mm Mesa Verde, Colorado



450mm Mesa Verde, Colorado

# Secret #4 **Exposure and Post Processing**


- Learn to separate the best exposure from the final result.
- Ansel Adams called this "visualization".
- Capture the image in camera with the best information to realize your vision.
- In the days of large format black and white, photographers "exposed for the shadows and developed for the highlights".
- In the digital world, we "expose for the highlights and develop for the shadows"
- Master one post processing program. I recommend Lightroom.
- Go back and look at older photographs and reprocess with your latest skills and sensibilities.



## Raw Capture (Nikon D3X)



## 2011 Processing (Probably with NIK plug in)



## 2018 Processing (with Lightroom Classic CC)



# 2023 Processing (with Lightroom Classic CC)



2010 Processing



# 2016 Processing (with Lightroom)



# 2023 Processing (with Lightroom Classic CC)

# Secret #5

# Print Your Photographs

# You don't know what you have until you make a print!

# No more Secrets

Thank You